

Part Number: 1780420

Product Description: BASERACK BRIDGE PLATE NARROW

# **WARNING**

- ◆ The ARB BASE RACK system has a maximum capacity of 25kg per cross slat. Exceeding this limit may result in damage or failure
- ♦ This products weight rating depends on use, refer to the table on Page 2
- ♦ This product must be installed exactly as per these instructions using only the hardware supplied
- This product or its fixing must not be modified in any way
- These instructions are correct as at the publication date
- During installation, it is the duty of the installer to check correct operation/clearances of all components
- Work safely at all times
- Unless otherwise instructed, tighten fasteners to specified torque
- Fastener torques are to be checked at regular intervals

# **ARB 4x4 ACCESSORIES**

## Corporate Head Office

www.arb.com.au

42-44 Garden St Tel: +61 (3) 9761 6622 Kilsyth, Victoria Fax: +61 (3) 9761 6807 AUSTRALIA 3137

Australian enquiries sales@arb.com.au
North & South American enquiries sales@arbusa.com
Other international enquiries exports@arb.com.au

#### REQUIRED TOOLS FOR FITMENT OF PRODUCT:

2 X 13mm Spanner/Wrench

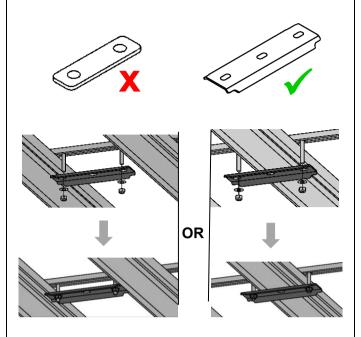
FASTENER TORQUE SETTINGS:

| SIZE | Torque Nm | Torque Ibft |
|------|-----------|-------------|
| M8   | 22Nm      | 16lbft      |

| PARTS LISTING |          |     |                          |  |  |  |
|---------------|----------|-----|--------------------------|--|--|--|
| APPLICATION.  | PART NO. | QTY | DESCRIPTION              |  |  |  |
| 0/0/0         | 3750750  | 4   | BRKT BRIDGE NARROW       |  |  |  |
|               | 6151222  | 4   | BOLT HXHD M8x50 BLACK    |  |  |  |
|               | 6151212  | 4   | NUT NYLOC M8 BLACK       |  |  |  |
| 0             | 4581085  | 8   | WASHER M8x19x1.2mm BLACK |  |  |  |

| Mount Type | Description                                     | Weight Limit |
|------------|---|--------------|
|            | Roof Top Tent Clamps<br>(per set of 4)          | 75kg/165lb   |
|            | Clamped Pair                                    | 5kg/11lb     |
|            | Bolt mount<br>(using 6980060 stud plate kit)    | 2kg/4.5lb    |
|            | Alloy Block mount<br>(using 1780200 or 1780610) | 10kg/22lb    |

### FITTING PROCEDURE - ROOF TOP TENT



1. Fit the tent as per instructions, swapping the standard tent base plate with 3750750

The clamp can be placed;

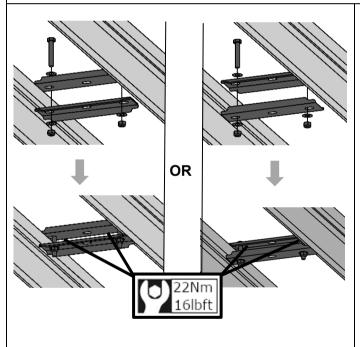
Around a BASE Rack cross beam

or

Between two cross beams pressing on the dovetail

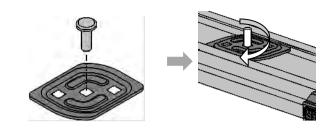
- 2. For large roof top tents it may be necessary to fit the tent to the rack off the vehicle and refit the rack
- 3. To retain the plate on the rack for future positioning, use the bolt mount option shown below

## FITTING PROCEDURE - CLAMPED PAIR



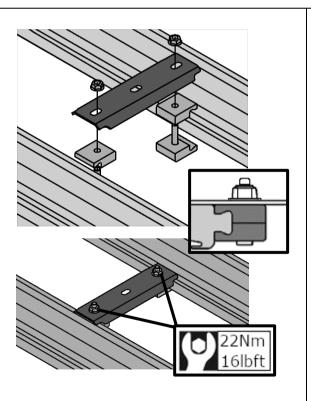
- Place the clamps between two BASE Rack Cross beams, with one on either side of the dovetail
- For large roof top tents it may be necessary to fit the tent to the rack off the vehicle and refit the rack

### FITTING PROCEDURE - BOLT MOUNT



- 6. Using ARB Part No 6980060 (supplied separately), install the M8 stud into the stud plate as shown
- 7. Insert the stud plate assembly into the BASE Rack Channel and rotate 90°
- 8. Install the bridging plate on to the stud, using an M8 nut and washer
- 9. Tighten to specified torque value





- Arrange the alloy mount blocks (ARB Part no. 1780200 or 1780610) to clamp over the BASE Rack dovetail as shown
- 11. Align the studs (1780200) or bolts (1780610) with holes in the bridging plate
- 12. Tighten the hex or eye nuts to specified torque

